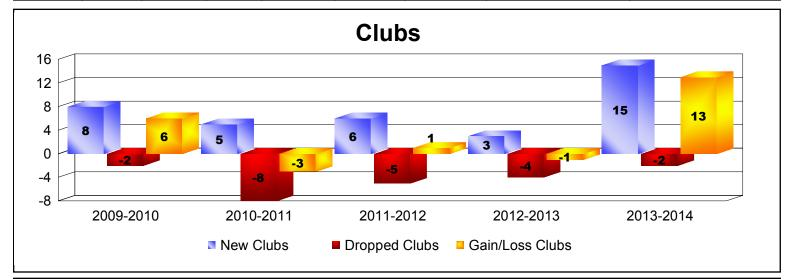
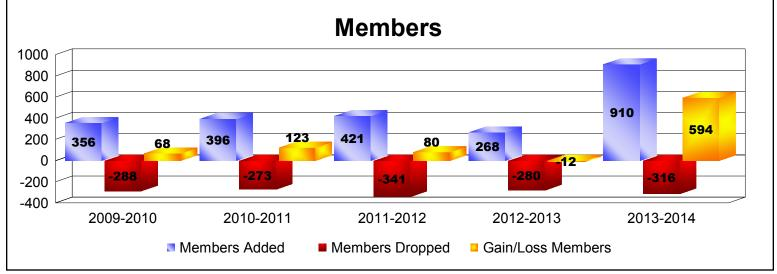
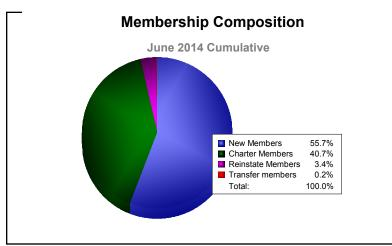
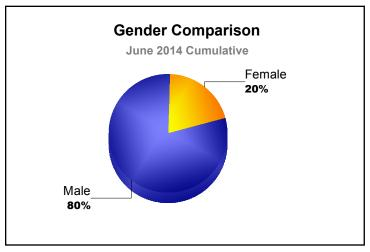
District 315B2 As of June 2014 Cumulative

Year	New Clubs	Dropped Clubs	Gain/ Loss Clubs	New Members	Charter Members	Reinstate Members	Transfer Members	Total Member Added	Total Members Dropped	Gain/ Loss Members
2009-2010	8	-2	6	193	162	1	0	356	-288	68
2010-2011	5	-8	-3	285	104	7	0	396	-273	123
2011-2012	6	-5	1	279	138	3	1	421	-341	80
2012-2013	3	-4	-1	198	60	8	2	268	-280	-12
2013-2014	15	-2	13	507	370	31	2	910	-316	594
Average	7	-4	3	292	167	10	1	470	-300	171









MBR0065 Page 1 of 1 9/2/2014 12:30:20PM